
HOW TO READ THIS REPORT



RESPONSE RATE

My School's Response Rate

59%

- Results not reported for schools with a response rate less than 30%.
- · Response rate estimated by dividing the school's April 2016 enrollment by total number of children parents report having at the school.

SCHOOL RECOMMENDATION

How likely are parents to recommend this school, on a scale of 1 to 10?

My School's Average Score

8.2

SCHOOL COMMUNITY

My School's Score	57	NEUTRAL
-------------------	----	---------

How much do you agree with the following statements about your child's school?



The support staff (custodians, clerks, cafeteria staff, security) seem to care about the students The school invites me to meetings and special school events

I know what the important issues are in the school

I have opportunities to participate in making decisions that affect the whole school community

%

%

49 **2 0**

PARENT-TEACHER PARTNERSHIP

My School's Score	73	STRONG

How much do you agree with the following statements about your child's



teacher(s) My child will be more successful as an adult because of this teacher(s)

The teacher(s) let me know what they are working The teacher(s) contacts me personally to discuss my

child (strengths, weaknesses, etc.) The teacher(s) provides suggestions for how to support my child in school

Network - Network 7

MEASURE SCORES

• Scores are calculated by aggregating the response items in that measure, giving more weight to those reponse items that are harder to agree with.

• Because schools are compared to other schools in the district, performance may be labeled "weak" despite having a majority of positive responses to individual items.

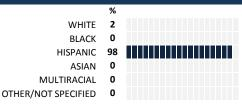
SCORE SCALE

80-100 VERY STRONG STRONG

NEUTRAL 20-39 WEAK

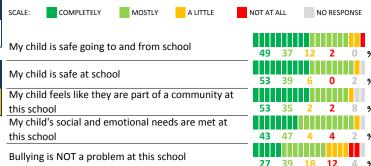
0-19 VERY WEAK

SURVEYED PARENT RACE



SCHOOL SAFETY

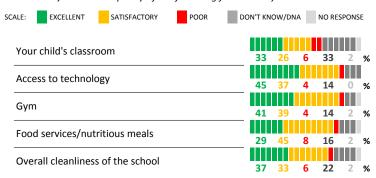
How much do you agree with the following statements about your child's school?



QUALITY OF FACILITIES

My School's Score	54	NEUTRAL
-------------------	----	---------

How would you rate the quality of the following facilities at your school?



ADDITIONAL ITEMS

How much do you agree with the following statements?										
SCALE:	COMPLETELY	MOSTLY	A LITTLE	N	OT AT	ALL	N	O RESF	ONSE	
The school's policies and programs reflect the										
diversity of the families in the community				47	43	10	0	0	%	
Students and parents are treated fairly regardless			S			ш				
of soci	al or cultural ba	ckground			59	37	4	0	0	%
There are many different ways I can be involved										
with th	ne school				51	41	6	0	2	%



School ID - 610357